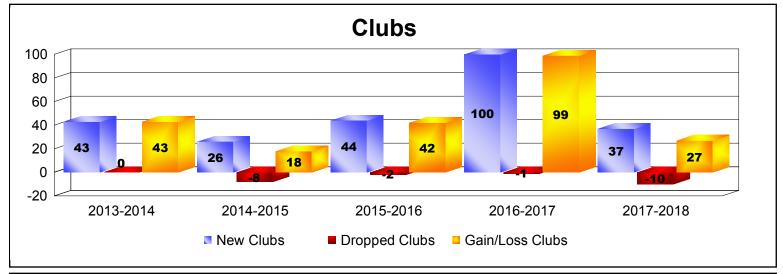
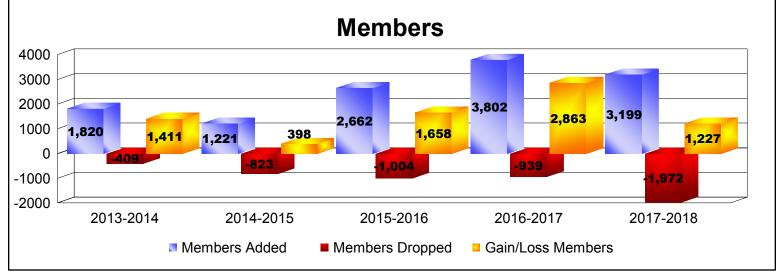
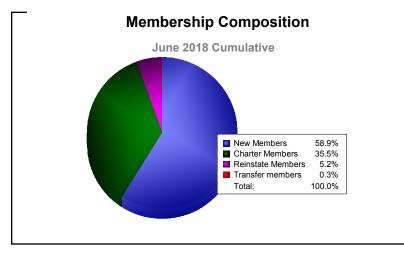
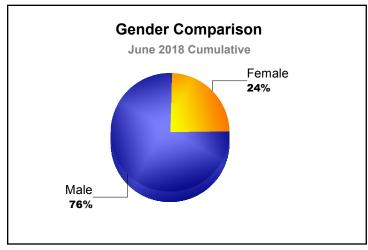
District 325B1 As of June 2018 Cumulative

Year	New Clubs	Dropped Clubs	Gain/ Loss Clubs	New Members	Charter Members	Reinstate Members	Transfer Members	Total Member Added	Total Members Dropped	Gain/ Loss Members
2013-2014	43	0	43	746	1056	18	0	1820	-409	1411
2014-2015	26	-8	18	481	699	29	12	1221	-823	398
2015-2016	44	-2	42	1280	1320	52	10	2662	-1004	1658
2016-2017	100	-1	99	1337	2418	37	10	3802	-939	2863
2017-2018	37	-10	27	1885	1137	167	10	3199	-1972	1227
Average	50	-4	46	1146	1326	61	8	2541	-1029	1511









MBR0065 Page 1 of 1 8/27/2018 9:24:58AM